

INTERNATIONAL JOURNAL OF ENGINEERING SCIENCES & RESEARCH TECHNOLOGY

Efficient method for the Determination of Multiple Spoofing Attacks R.Solai Prakash ^{*1}, Mrs.S.Rajeshwari ²

^{*1} Student, ²Assistant Professor, Department of Computer Science and Engineering, Saveetha School of Engineering, Saveetha University, Saveetha Nagar, Thandalam, Chennai-602105,

India

Solai150@gmail.com

Abstract

The Paper proposes to utilize spatial data, a real possessions identified with every single hub, debilitating to misrepresent, now not dependent on cryptography, a root for recognizing caricaturing strike, evaluating the gathering of aggressors while several foes taking on the appearance of the comparable hub ID and confining a few adversaries. When the preparation information is accessible, the test impacts demonstrate the proposed strategies which can accomplish in excess of 90 percent Hit rate and Precision when deciding the decision of assaulters. The limitation impact the utilization of a delegate set of calculations supply vigorous confirmation of high precision of limiting more than one enemy.

Keywords: spoofing ambushes, Masquerading, Localizing.

Introduction

General

At the point when the preparation learning are to be had, we run across the use of the fortify Vector Machines (FVM) answer for further give a help to the exactness of evaluating the amount of aggressors. The trial impacts demonstrate that our proposed methods can succeed in excess of 90 % Hit rate and Precision when evaluating the gathering of assailants. The limitation impacts utilizing а calculations supply durabl delegate set of confirmation of high exactness of restricting different enemies.

Objective

The effects demonstrate that it is conceivable to discover remote personality based ambushes with both a high discovery rate and a low false- positive rate, consequently giving solid proof of the viability of the assault indicator using the spatial association of RSS and the assault localizer DCSs, set up around the idea and app involving geo statistics. The second reason is a Web functionality prediction protocol good commonly proven TB simulation method, which gives effective and correct projecting, as well as dependable final results.

Existing System

The essence, that report would be to present a strong spatio-temporal prediction method and protocol that will provide an effective projecting of any Web client-perceived functionality in the internet. This could present effective QoS with regard to particular person nodes involving Web-based DCS and permit to boost procedure of the expected functionality entire program. This characteristics can be employed within selection of the best functionality Web server and finest within area and in time. Here, most of the people recommend generating Web functionality prediction with the use of this Turning Companies (TB) geo statistical method some of the key efforts of the report are usually as follows. The foremost is this intro of any new spatio-temporal methodological method to this functionality prediction involving Internet based .

Proposed System

The particular methodology in the proposed approach is the protocol of the T technique, which is employed for spatio-temporal projecting of Web process functionality (WSP). Principle assumption in the TB method is usually as follows: this industry being simulated is second-order stationary and also

http://www.ijesrt.com(C)International Journal of Engineering Sciences & Research Technology

isotropic; on just about every stage, this belief in the industry tends to be sent out and possess no imply. With additional situations, this change for you to Gaussian together with subsequent subtraction in the imply could be used. The subsequent assumption would be the knowledge of this covariance C(r) in the industry which in turn shall be simulated. Agencies implemented in different encoding languages, and so it is usually manage within both Linux and also House windows functioning environments. Agencies carry out proportions and also keeping track of by means of common process uses together with start innovations going to match up certain aspires of proportions. Widespread uses incorporate: realtor operations, dimension preparation, pulse (status and also ailments of the agent), facts product, synchronization, community sources, and also main repository help. The particular multilevel hold off, the internet server latency, as well as the hold off brought on by this particular world-wide-web commercial infrastructure, constructed for the clientto-server connection route to reduce the response period, if only really exist. Lastly, a new world-wide-

ISSN: 2277-9655 Scientific Journal Impact Factor: 3.449 (ISRA), Impact Factor: 1.852

web customer always thinks this fantastic complete hold off come via all actions.

Spatial Effects of RSS

The process in spoofing discovery is always to formulate methods in which use the appearance of spatial facts, and not employing position specifically for the reason that attackers' postures tend to be not known. They suggest analyzing RSS; home tightly interrelated by means of position within objective living gap and be easily accessible inside active wireless networks. Even though exaggerated by means of haphazard sounds, ecological prejudice, and multiple path special effects, this RSS scored with few attractions (i.e electronic, orientation point things with recognized location) be usually tightly linked to this source substantial position and is influenced through length towards attractions. A particular RSS telling in the exact same physical position tend to be comparable, whereas this RSS with diverse spots in physical living space tend to be distinctive. Hence, this RSS provide robust spatial correlation features.

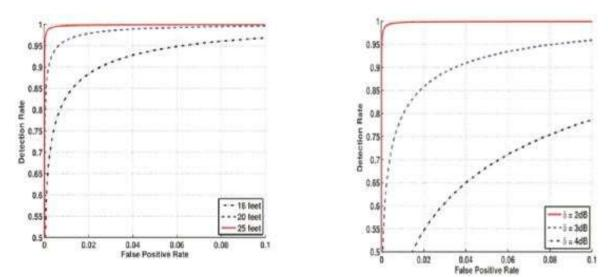


Figure 1. The figure ROC distance verification is implemented

In Fig. 1 when the separation between two hubs are 0, d, and 2d, separately, though the separation from the historic point to the closer hub is d. The way misfortune example is situated to 2.5. In Fig. 1(a), the standard deviation of shadowing is 2 db, though it is 3 db for Fig. 1(b). they found that the bends movement to the right with the expanding RSS separation when the physical separation between two hubs increments. It is clear that, when two hubs are at the same area, the RSS separation is little, i.e.,

around 5 db, which is doubtlessly brought about by the variety of RSS under diverse

Framework

enemies in figure Spoofing 2 are put together jointly, this remark show that natural meats perform bunch research along with RSS- connection to uncover the spaceoccurrence n associated with spoofing enemies within actual space. In thi particular operate, all of us use th Partitioning Close to Medoids Approach to conduct clustering research within really simply

http://www.ijesrt.com(C)International Journal of Engineering Sciences & Research Technology

ISSN: 2277-9655 Scientific Journal Impact Factor: 3.449 (ISRA), Impact Factor: 1.852

syndication. The PAM Method is often a wellliked ancestry clustering formula. iterative Distinguishing the well- liked K-implies procedure [9], this PAM procedure is better made inside the presence associated with noise in addition to outliers. As а result. this PAM procedure is considerably better within products is 04, 20, in addition to 20ft, respectively. The conventiona change associated with shadowin I two db. The burning exponent I road two. in the event the typical The ROC shape change associated with shadowing, the little floor within sign gap and dots inside the additional identify this atlases will be the spots used by assessment. You can find information spots with the 802. 11 communities in addition to 94 spots with the 802. 15. 4 community.

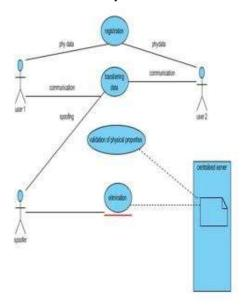
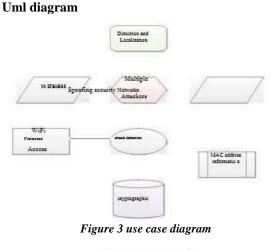


Figure 2. Architecture Diagram

On every location, 300 packet-level really simply syndication examples tend to be gathered individually through the day whenever there was clearly persons walking on. Additionally, to gauge the actual robustness of our own tactic with dealing with assaults employing different transmission strength amounts, most of us gathered packets on diverse transmission strength amounts coming from thirty mW (15 dBm) to 1 mW (0 dBm) with the 802. 11 communities. Many of us at random decided to go with place mixtures on to the ground in addition to handled just one place for the

reason that location in the authentic node, as well as the remainder for the reason that positions in the spoofing nodes. Next, most of us jogged assessments.



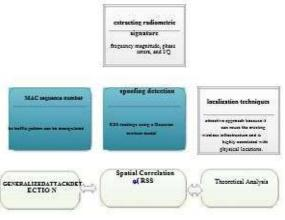


Figure 4 class diagram

The thresholds regarding test out studies establish your crucial location for your relevance testing. Appropriatel environment any threshold _ allows your attack detector to be strong designated, able to bogus searching. Figure 4 indicates your collective Submission purpose regarding db in transmission living space beneath each regular problems in addition to having spoofing attacks.

ISSN: 2277-9655 Scientific Journal Impact Factor: 3.449 (ISRA), Impact Factor: 1.852

Experimental analysis

The below outcome shows the different regions and the number of the users residing in an area. The actual spoofing adversary utilizes the transmitting strength associated with 10 dB to be able to mail packets, while the main node utilizes the 15 dB transmitting strength levels.

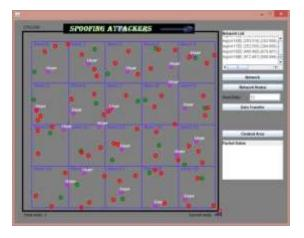


Figure 5. Transmission handling

Thus, spoofing assaults introduced by employing different transmitting strength ranges will likely be recognized successfully inside GADE.



Figure 6.Attacker Number Determination



Figure 7.result table for sensing the nodes

Conclusion

Most of us identified our detection things are usually impressive within both equally revealing this occurrence associated with assaults together with detection premiums in excess of 98 percentage and also finding out how many adversaries, reaching in excess of ninety days percentage attack premiums and also detail at the same time when you use QUIET and also SVM-based process.Additionally, using the number of attackers based on our things, our

built-in recognition and also standardization technique can easily standardize several amount of adversary regardless if attackers using unique broadcast electric power quantities. The actual presentation associated with standardize adversary defines identical outcomes because those people beneath regular ailments, therefore, giving solid proof of the effectiveness of our technique within revealing wireless spoofing assaults, deter-mining how many hackers and also standardize adversary.

References

- 1. J. Bellardo and S. Savage, "802.11 Denial-of-Service Attacks: Real Vulnerabilities and Practical Solutions," Proc. USENIX Security Symp., pp. 15-28, 2003.
- 2. F. Ferreri, M. Bernaschi, and L. Valcamonici, "Access Points Vulnerabilities to Dos Attacks in 802.11 Networks," Proc. IEEE Wireless Comm. and Networking Conf., 2004.
- 3. D. Faria and D. Cheriton, "Detecting Identity-Based Attacks in Wireless Networks Using Signalprints," Proc. ACM Workshop Wireless Security (WiSe), Sept. 2006.
- 4. Q. Li and W. Trappe, "Relationship-Based Detection of Spoofing-Related Anomalous Traffic in Ad Hoc Networks," Proc. Ann. IEEE Comm. Soc. on IEEE and Sensor and Ad Hoc Comm. and Networks (SECON), 2006.
- 5. B. Wu, J. Wu, E. Fernandez, and S. Magliveras, "Secure and Efficient Key Management in Mobile Ad Hoc Networks," Proc. IEEE Int'l Parallel and Distributed Processing Symp. (IPDPS), 2005.
- 6. A. Wool, "Lightweight Key Management for IEEE 802.11 Wireless LansWith Key Refresh and Host Revocation," ACM/Springer Wireless Networks, vol. 11, no. 6, pp. 677-686, 2005.
- 7. Y. Sheng, K. Tan, G. Chen, D. Kotz, and A. Campbell, "Detecting 802.11 MAC Layer Spoofing Using Received Signa Strength," Proc. IEEE INFOCOM, Apr. 2008.